

# RARE ANAEMIA DISORDERS EUROPEAN EPIDEMIOLOGICAL PLATFORM (RADEEP): DISTRIBUTION OF PATIENTS IN EUROPE



M. MANU PEREIRA<sup>1</sup>, S. REIDEL<sup>1</sup>, I. LABIDI<sup>2</sup>, C. DIOT LEFEBVRE<sup>1</sup>, S. TAMANA<sup>3</sup>, V. GUTIERREZ VALLE<sup>1</sup>, E.van BEERS<sup>4</sup>, R. COLOMBATTI<sup>5</sup>, P. BIANCHI<sup>6</sup>, L. BRUNETTA<sup>7</sup>, D. PEEREBOOM<sup>8</sup>, F. GLACTEROS<sup>9</sup>, G. RUSSO<sup>10</sup>, A. KATTAMIS<sup>11</sup>, L. DEDEKEN<sup>2</sup>, J. KUNZ<sup>12</sup>, E. CELA<sup>13</sup>, C. BENTO<sup>14</sup>, U. TEDGARD<sup>15</sup>, A. GLENTHOEJ<sup>16</sup>, S. CHRISTOU<sup>17</sup>, P. KOUNTOURIS<sup>3</sup>, B. GULBIS<sup>18</sup>

¹Vall d'Hebron University Hospital, Group of Translational Research in Cancer and Blood disorders in Children, Barcelona, Spain, ²Hôpital Universitaire des Enfants Reine Fabiola, Brussels, Belgium, ³The Cyprus Institute of Neurology and Genetics, Egkomi, Cyprus, ⁴UMC Utrecht, Utrecht, The Netherlands, ⁵Azienda Ospedaliera di Padova, Padrova, Italy, ⁴Mangiagalli Clinic IRCCS Cà Granda Foundation Ospedale Maggiore Policlinico, Milano, Italy, ¹Thalassaemia International Federation, Strovolos, Cyprus, ³Stichting Zeldzame Bloedziekten, Medemblik, The Netherlands, ⁴Henri-Mondor University Hospital, FILIÈRE MCGRE, Créteil, France, ¹¹OAzienda Ospedaliero Universitaria Policlinico "Rodolico-San Marco", Catania, Italy, ¹¹Nosokomeio Paidon I Agia Sofia, Athens, Greece, ¹²University Hospital Heidelberg, Heidelberg, Germany, ¹³Gregorio Marañón General University Hospital, Madrid, Spain, ¹⁴Centro Hospitalar e Universitário de Coimbra, Portugal, ¹⁵Skåne University Hospital Lund, Sweden, ¹⁶Rigshospitalet, København, Denmark, ¹⁶Archbishop Makarios III Hospital, Nicosia, Cyprus, ¹⁶Hôpital Erasme, LHUB-ULB, Brussels, Belgium

#### BACKGROUND

Due to complications of the disease but also the treatment, rare anaemia disorders (RADs), over time, become multi-organ disorders, requiring the involvement of several medical specialties. This creates an important burden on the health systems and requires surveillance to ensure a health policy that provides adequate allocation of resources.

#### AIMS

This study aimed to assess the distribution of RADs in Europe, to improve diagnosis and follow-up protocols, as well as to facilitate research and access to available therapeutic options for patients with RADs.

#### METHOD

The study was conducted through the Rare Anaemia Disorders European Epidemiological Platform (RADeep), endorsed by ERN-EuroBloodNet.

Two epidemiological mappings were performed in 2020 and 2023, including 235 centres from 19 European countries.

Data on RADs patients in regular follow-ups were included, stratified by sex and age range. Diseases included: sickle cell disease (SCD), thalassaemia (THAL), pyruvate kinase deficiency (PKD), membrane disorders (MbD), congenital dyserythropoietic anaemia (CDA), and iron-related anaemia disorders (IRAD).

# RESULTS

A total of 43,838 RAD
patients were reported. The
most frequently reported
RAD was SCD with 26,892
(61%) patients, followed by
THAL, MbD, PKD, IRAD, and
CDA with 11,418 (26%), 3 983
(9.1%), 794 (1.8%), 523
(1.2%) and 228 (0.5%)
patients, respectively. (Fig 1)

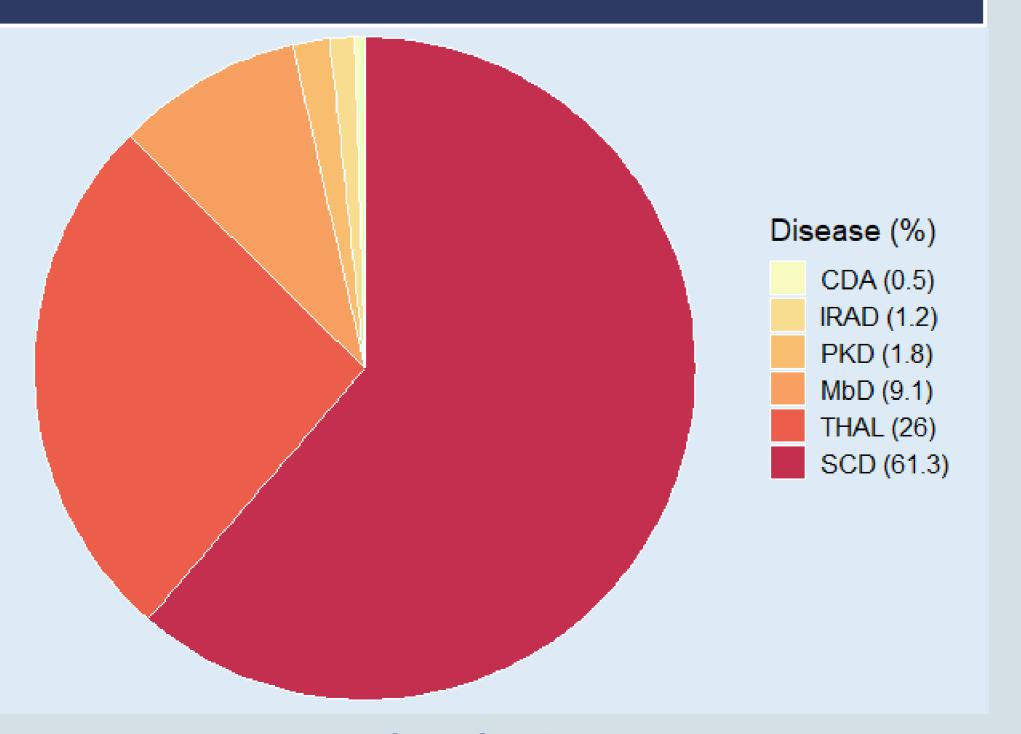
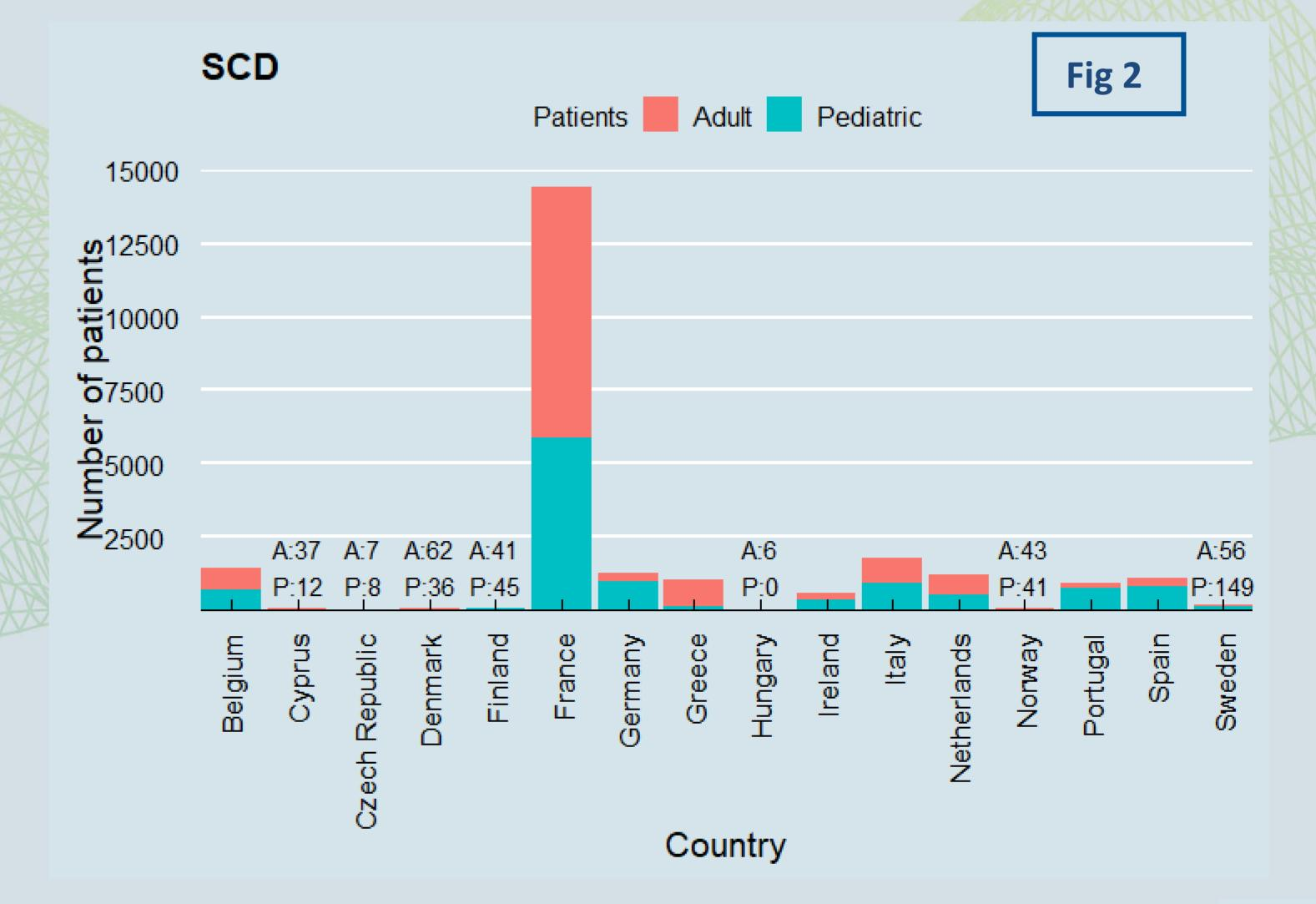
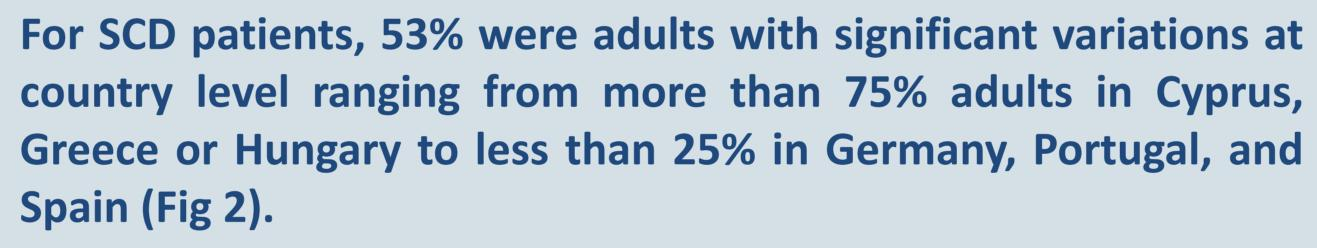


Fig 1: RAD distribution in Europe



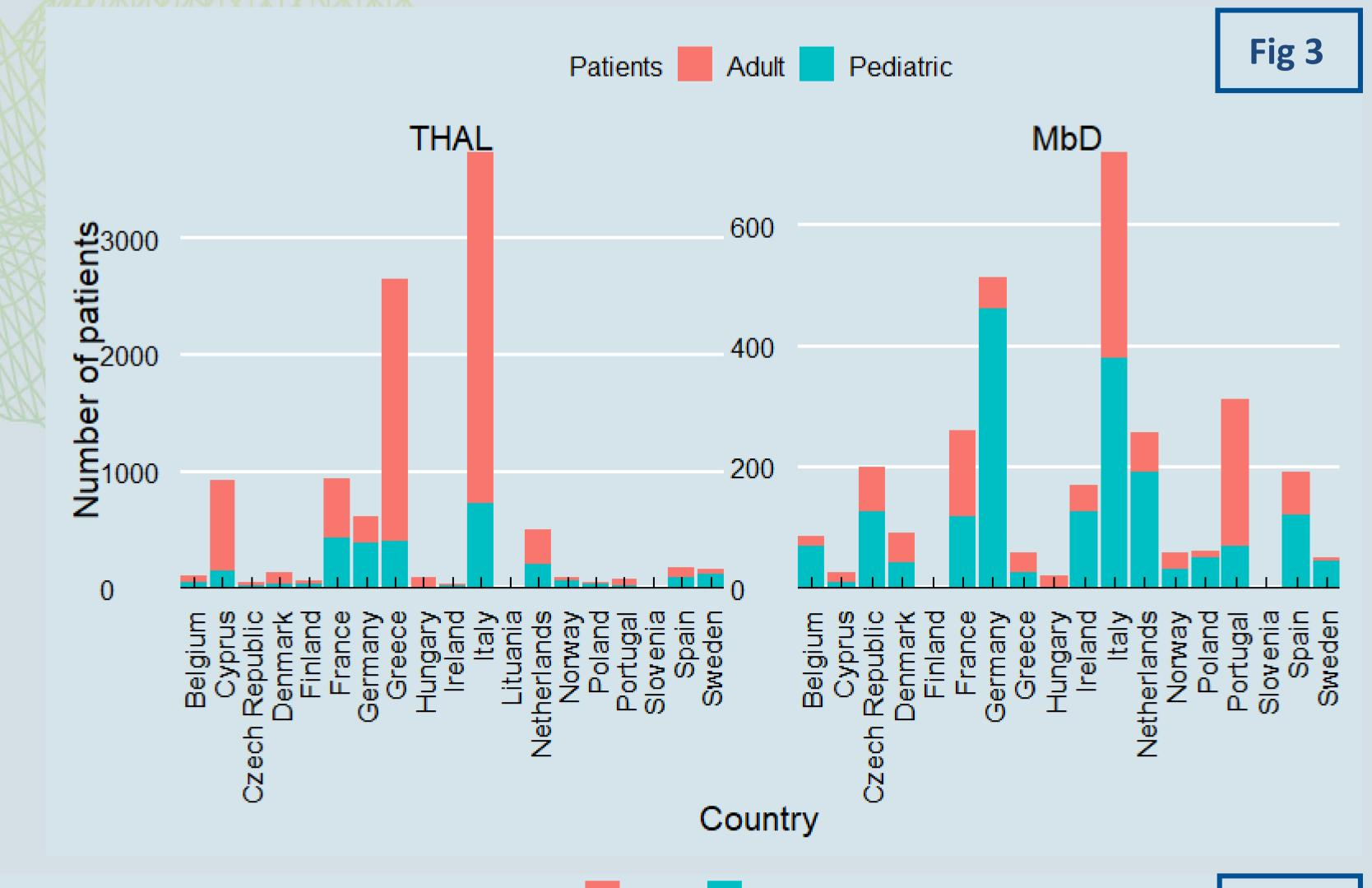


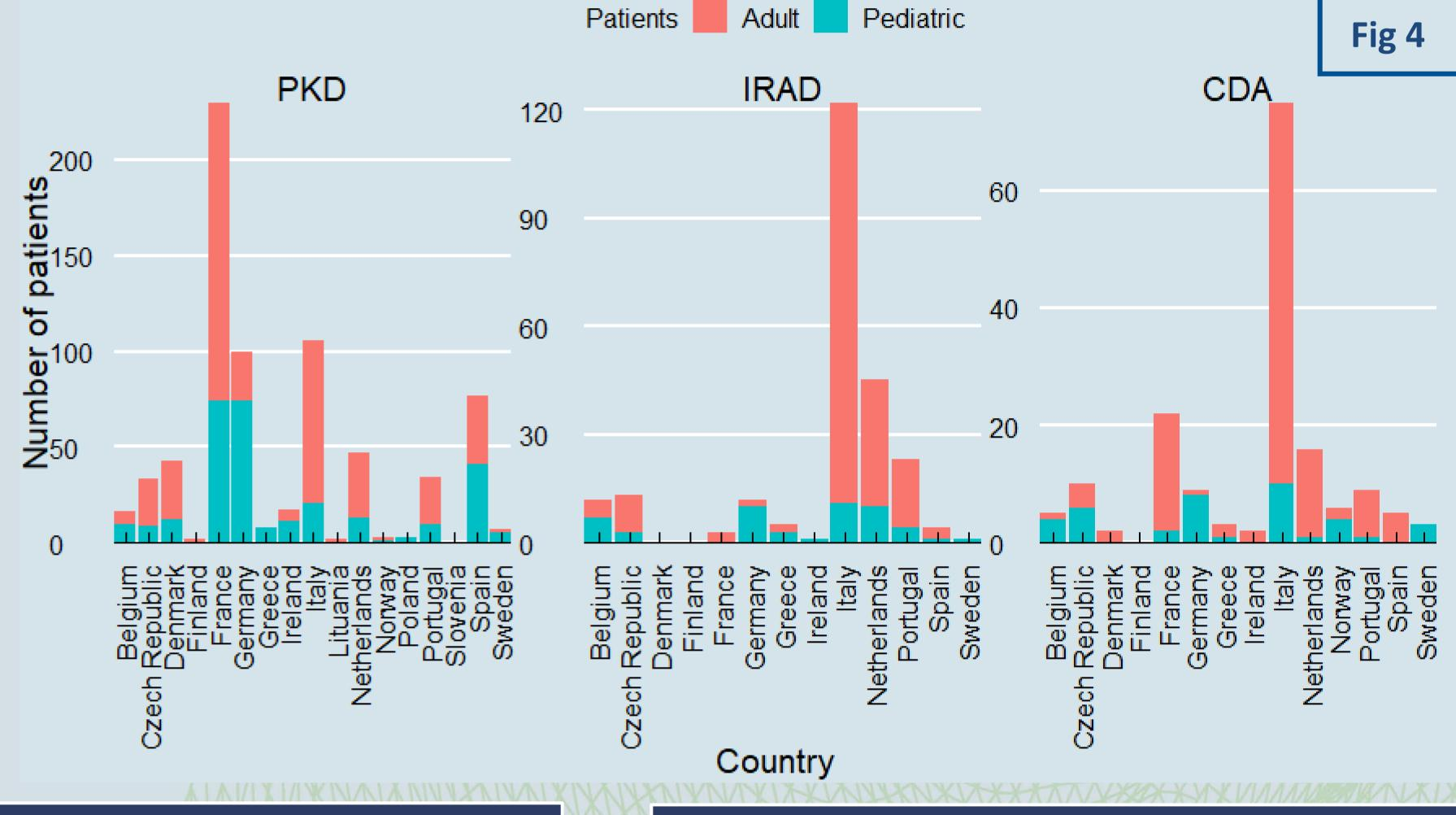
For those with THAL, 74% were adults with national variations and a predominance of pediatric patients were in Sweden, Poland, Norway, and Germany (Fig 3).

For the other RADs, adult patients represented 39% for MbD, 55% for PKD, 79% for IRAD, and 76% for CDA. (Fig 3 and 4).

In general, men and women were evenly distributed.

Fig 2: SCD reported patients per country Fig 3: THAL and MbD reported patients per country Fig 4: PKD, IRAD and CDA reported patients per country





## CONCLUSION

This study showed the heterogeneous geographic distribution of patients with various RADs in Europe. This heterogeneity relies on:

- Different prevalence of ethnic origin populations at risk for SCD or THAL
- Presence of preventive programs, patient registries, or centres of expertise for diagnosis, as for PKD or CDA

### ACKNOWLEDGEMENT

RADeep conducted this study with the support of EuroBloodNet Association through grants from Novartis Pharma AG, Agios Pharmaceuticals Inc. and Bristol-Myers Squibb.

coordination@radeepnetwork.eu https://www.radeepnetwork.eu